INCEPTION WORKSHOP



GREEN TECHNOLOGY APPLICATION FOR THE DEVELOPMENT OF LOW CARBON CITIES (GTALCC) PROJECT

STEVE ANTHONY LOJUNTIN

HEAD OF ENERGY DEMAND MANAGEMENT (ENERGY EFFICIENCY) UNIT, SEDA MALAYSIA

TEL / SMS / WHATSAPPS : +6019-2829102 WWW.SEDA.GOV.MY



OBJECTIVE OF INCEPTION WORKSHOP OF GTALCC PROJECT

- a) To inform the stakeholders the starting of the project.
- b) To update the project objectives, program & activities.
- c) To get update on the current initiatives by the stakeholders.
- d) To suggest new inputs that related to the project objective.



What is Green Technology Applications for Low Carbon Cities (GTALCC) project?

A project to facilitate the implementation of low carbon initiatives and to showcase a clear and integrated approach to low carbon development in Malaysia.

It is a 5 years project.

International Partnership	United Nations Development Program (UNDP)
	Sponsored by Global Environment Facility (GEF)
Government of Malaysia	Economic Planning Unit (EPU)
- Executing Agency	Ministry of Energy, Green Technology & Water (KeTTHA)
- Implementing Agency	Sustainable Energy Development Authority (SEDA)



OBJECTIVE OF PROJECT

GTALCC project objective is **to support the low carbon cities program**, especially the Low Carbon Cities Framework by KeTTHA, which currently involves some of the local authorities in Malaysia.

The objective will be achieved by removing barriers to integrated low carbon urban planning & development through 3 components;

- a) integrated low carbon urban planning and development policy support,
- b) awareness and institutional capacity development, and
- c) demonstration on low carbon technology investments

Expected to generate GHG emission reductions of;

- 346,442 ton CO2eq by end of project.
- 2,152,032 tonnes CO2eq over the lifetime of project investment.



OUTCOME

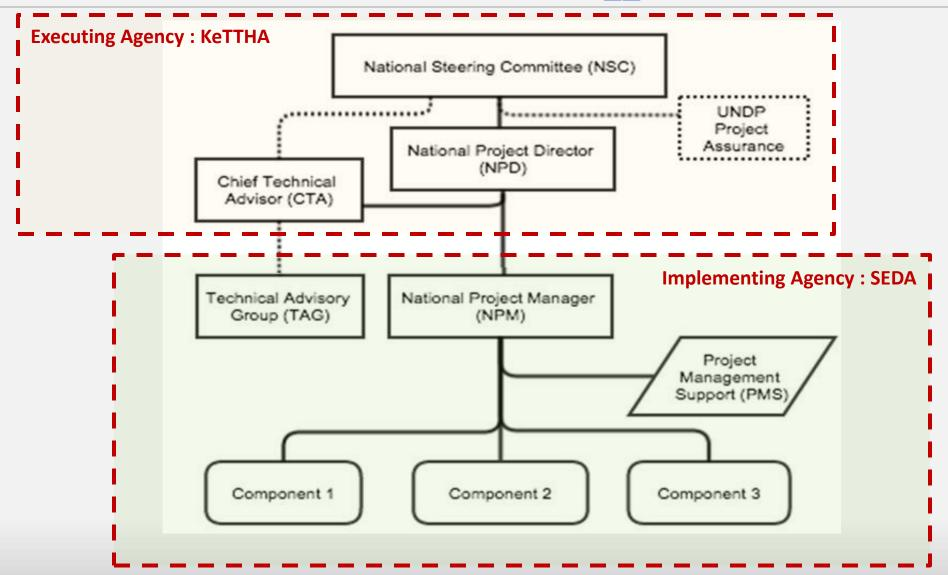
Sustainable & resilient development : Implement of national development agenda that enables low carbon green growth through climate-resilient measures, sustainable management of energy & natural resources.

- Major cities implement and adopt development plans or programs integrated urban low-carbon;
- Establish the assessment, approval and implementation of programs and projects under the integrated and strategic development;
- Planning and implementing integrated green technology application for a low-carbon city development;
- Increased investment and the application of green technology towards low-carbon development; and
- Urban low carbon infrastructure projects implemented.



Management Arrangement







Chronology and Consultation Process

Chronology and Consultation Process



21 Feb 2011: GEF5 National Consultation - idea on a project on Low Carbon Cities to support the application of the Low Carbon Cities Framework (LCCF) mooted

May 2012 : GTALCC Project Initial Form (PIF) drafted

Dec 2012 : Final draft PIF submitted to GEF

April 2013: PIF and Project Preparation Grant (PPG) approved by GEF

May 2013 : Appointment of Consultants by UNDP

Nov 2013: Stakeholders Awareness Workshop on GTALCC project (Cyberview Hotel)

Dec 2013: Logical Framework Analysis Workshop & stakeholders consultation

workshop organized (Sama-sama Hotel)

May 2014: Stakeholders' Validation Workshop (Shangri-La Hotel)

Q3 2012 - Q4 2014: Various meetings conducted, co-financing letters received

Jan 2015 : Final draft Project Document submitted to GEF

April 2015 : Project Document approved by GEF

7 May 2015: LPAC Meeting



Consultations







Situation Analysis

Low Carbon Development Commitment



2009: COP 15 in Copenhagen

Speech by Datuk Seri Najib Tun Razak, Prime Minister

"...Malaysia is adopting an indicator of a voluntary reduction of up to 40% in terms of emissions intensity of GDP by the year 2020 compared to 2005 levels."

17 December 2009

2015 : COP 21 in Paris

"... Malaysia intends to reduce its greenhouse gas (GHG) emissions intensity of GDP 45% by 2030 relative to the emissions intensity of GDP in 2005."





2010: Green Technology Policy to support green and low carbon development



Page 3 Green technology is the development and application of products, equipment, and systems used to conserve the natural environment and resources, which minimises and reduces the negative impact of human activities



Minimises the degradation of the environment.



- It has zero or low green house (GHG) emission.
- It safe for use and promotes healthy and improved environment for all forms of life




It <u>conserves the uses of energy</u> and natural resources; and



It promotes the use of renewable resources.

Download copy @ www.kettha.gov.my



Low Carbon Cities Rationale



Globally:

- Cities and urban buildings are responsible for around two-thirds of the world's energy use – for heating and cooling of buildings, for cooking, as well as for transport and industrial production.
- Cities account approximately 67% of global energy demand.
- Waste contributes to around 3% of global emissions in Asia-Pacific cities.
- Rising affluence the middle classes are creating increasing volumes of waste that are either burned to produce CO2 or dumped in landfill sites that are significant sources of methane.

Low Carbon Development in Malaysia



More People Living in Urban Areas/Cities

Population Malaysia

18 million (1990) to 27.6 million (2010) - increase by 53% (Source: Census Data, 2010)

Urbanization Rate

- 27% in 1960, 42% in 1990, 54% in 1994, 61.8% (2000) for Malaysia, 65.4% (2000) for West Malaysia
- Expected to grow to 75% by 2020 (Source: RFN 2001)
- Urban sprawling poses obstacles to GHG reduction.

Energy

- Energy Consumption 61,279 metric tons (2005)
 (40% transportation & 40% building & industrial)
- Energy Produced 99,917 metric tons (2005)
- 2006 CO2 emission 187 million tons 7.2 metric tons/person
- 2004 5.9 metric tons/metric [World 4.4 metric tons/person]



People will use more energy & resources



Table 12. Options for low-emissions development in Malaysian cities

Focus Area	Options for Action
Compact urban form	 Fundamental shift in urban planning approaches to favor density over sprawl, including higher floor area ratios, and promoting mixed-use and transit-oriented developments In-filling of low-density/under-utilized plots of land in existing urban areas En-bloc redevelopment of brownfield sites
Clean energy and energy efficiency	 Mandatory building codes for new buildings that include energy efficiency measures Mandatory retrofitting of existing buildings to increase energy efficiency Green building certification that emphasizes energy efficiency Energy efficiency standards and labeling for household appliances On-site renewable energy generation, e.g. solar panels and rooftop PVs Rebates and tax credits to encourage individual measures above Landfill gas to energy Purchase of electricity generated from renewable sources
Urban transportation	Greater density of rail transit Bus rapid transit Fuel economy standards for new vehicles sold Phase-out of fuel subsidies and introduction of fuel taxes Additional incentives for hybrid / electric vehicles Road pricing / congestion charging

Source: World Bank Economic Monitor, Nov 2011

From Policy To Implementation

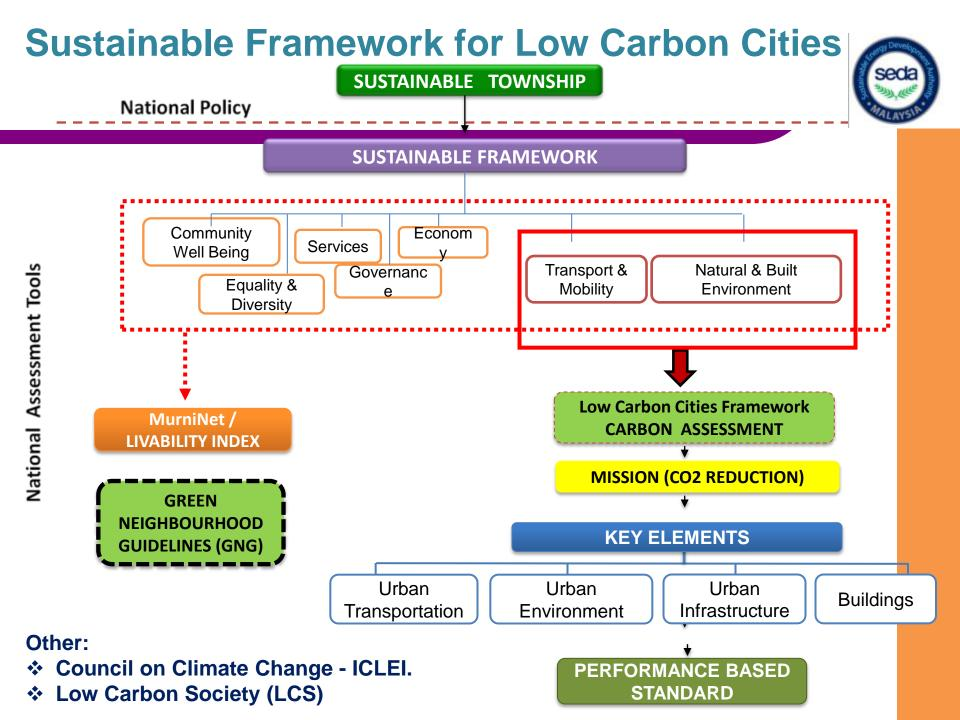


TOWARDS LOW CARBON PERFORMANCE

National Policies & Commitment to reduce 45% CO2 intensity

Low Carbon Cities **Development Program**

Strategies / Key Sector Target on Low Carbon Initiatives



Low Carbon Cities Framework & Assessment System

- Use of Document

This document is to assist local authorities, township developers, designers and individuals in assessing whether developments carried out within the city contributes towards the reduction or decrease in GHG.

LOW CARBON

Was Launched in Sept 2011 by YAB Prime Minister

LCCF PERFORMANCE CRITERIA

Base on Carbon Footprint

4 Elements for GHG Reductions in Cities and Townships



Urban Environment



- Site Selection
- Urban Form
- Urban Greenery & Air Quality



Urban Transportation



- Green Transport Infrastructure
- Green Vehicles
- Traffic
 Management



Urban Infrastructure



- Infrastructure Provision
- Waste
- Energy
- Water



Buildings



- Low Carbon Building
- Community
 Service

Elements Contribute to GHG emission 13 Performance Criteria*

35 Sub Criteria

^{*}Performance Criteria are measurable strategies to reduce carbon emission through:Policy control, technological dev., better process & product management, change in procurement system, carbon capture, consumption strategies & others.



Key Elements to Measure

Identify Elements to Measure

- Understand which elements contribute most to the city's GHG emission
- Prioritize/choose which elements to measure (all?/specific elements?)

Territory Boundaries or Area of Concern:

- Administrative boundaries of the city/any area of city.
- Single source solutions

Baselines Needed

Current Status of GHG emission

- Baseline information on current GHG emission level.
- BAU Levels projected emission
- If non available of baseline data – benchmarks against other baselines can be used as a guide.

Source of generation

 Identify the key source of generation.

Targets & Gaps

Targets

- Set targets for reduction of GHG emission
- Targets should be achievable and measurable

Gaps

- Identify the gaps between current emission status and targets.
- Identify measures

Roadmap

Roadmaps

Set a Roadmap



GTALCC project - Barrier Analysis

- 1. An incomplete policy and regulatory framework to promote low carbon planning and development, especially at the sub-national levels
- 2. Lack of awareness and institutional capacity for evidence-based low carbon planning at the subnational levels
- 3. Lack of capacity of cities to mobilise finance and incentives to promote low carbon investments



Strategy



Project Components

Component 1: Policy support for the promotion of integrated low carbon urban development.

Component 2: <u>Awareness and</u> <u>Institutional Capacity</u> Development.

Component 3: Low Carbon Technology Investments in Cities (Demonstration)

Component 1 Policy support for the promotion of integrated low carbon urban development

which will enable cities to implement and adopt integrated low carbon urban development plans and programmes

Major cities implemented and adopted integrated low carbon urban development Output 1.1 plans and/or programmes Output 1.1.2 **Output 1.1.3 Output 1.1.1** Completed and **Established GHG** evidenceapproved **Approved** city policies, framework accounting based low carbon legislations and regulations and decision-making tools development plans and and strengthened for national and subenforcement systems for national levels* investment integrated low carbon programmes for cities urban development* and precincts*

^{*} Subject to change

Component 2 Awareness and institutional capacity development

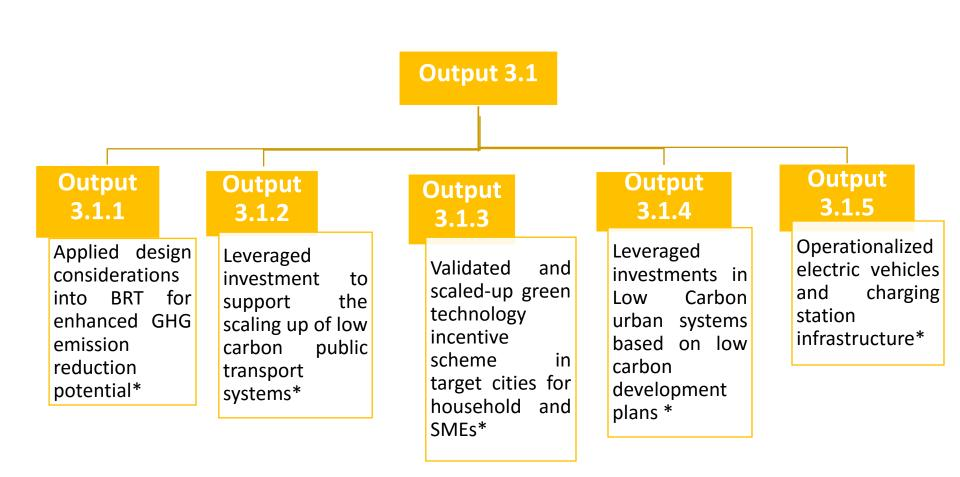
which will expedite appraisal, approval and the implementation of strategic urban development, and ensure cities are aware of a planning and implementing low carbon technology applications.

Output 2 **Output 2.2.1 Output 2.2.2 Output 2.1.1** Operational knowledge Streghthened and Completed training programs management systems for operational coordination for policy decision makers, low carbon mechanism for effective city local governments, green implementation development* low practitioners and financing carbon city policy* institutions strategic on urban planning process for low carbon and climate resilient development*

^{*} Subject to change

Component 3 - Low carbon technology investments in cities

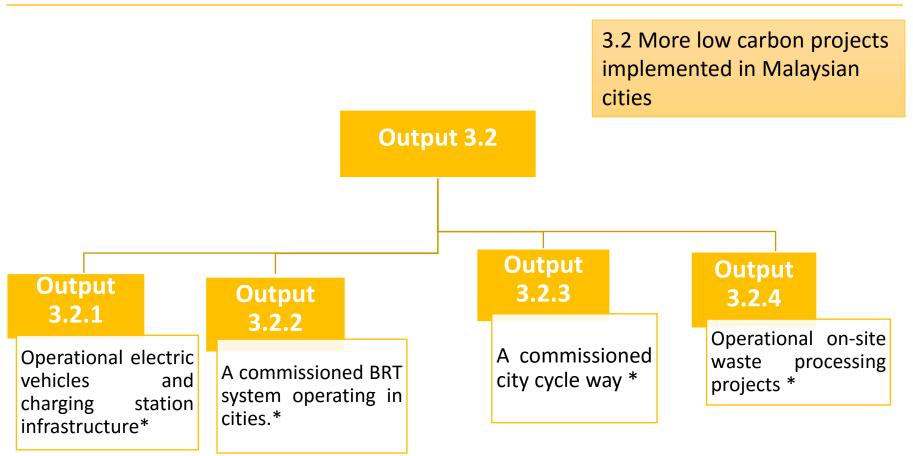
To increase investment in low carbon technologies with more low carbon projects implemented.



^{*} Subject to change

Component 3 - Low carbon technology investments in cities

To increase investment in low carbon technologies with more low carbon projects implemented.



^{*} Subject to change

FOCUS ON GREEN TECHNOLOGY APPLICATIONS THAT HAVE SIGNIFICANT & MEASURABLE LOW CARBON IMPACT

4 Elements for GHG Reductions in Cities and Townships



Urban Environment

- Site Selection
- Urban Form
- Urban Greenery & Air Quality



Urban Transportation

- Shift of Transport Mode
- Green Transport Infrastructure
- Green Vehicles
- Traffic
 Management




Urban Infrastructure

- Infrastructure Provision
- Waste
- Energy
- Water



Buildings



- Building
- Community
 Service

Elements Contribute to GHG emission

13 Performance Criteria*

35 Sub Criteria

*Performance Criteria are measurable strategies to reduce carbon emission through:Policy control, technological dev., better process & product management, change in procurement system, carbon capture, consumption

Thank you for your attention





SEDA Malaysia,

Galeria PjH, Level 9 Jalan P4W, Persiaran Perdana, Presint 4, 62100 Putrajaya, Malaysia.

Phone: +603-8870 5800 / 5841

Email: fit@seda.gov.my / steve@seda.gov.my

Web: www.seda.gov.my